TUBUS LITTER BIN 03.053 ZANO STREET FURNITURE



## **OPTIONS**

#### Methods of installation

attached by bolts to foundation

#### Container

- galvanized steel container
- painted galvanized steel container

## **DESCRIPTION**

03.053 Tubus **stainless steel litter bin** was made for areas where human traffic is heavy. This litter bin is able to contain large quantities of waste and receive a significant amount of use. It empties more easily than most litter bins of its size. With its durable design and generous proportions it is designed for constant use. Presented model is available in all **RAL palette standard colours** .









**TUBUS LITTER BIN** 03.053 ZANO **STREET FURNITURE** 

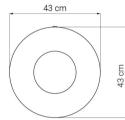






43 cm





## **GENERAL TECHNICAL DATA**

### Weiaht

- 56 kg

#### **Dimensions**

- width: 43 cm - height: 80 cm - depth: 43 cm

## Capacity

- capacity: 65 l

## Materials

- stainless steel or carbon steel
- galvanised sheet metal insert

## ZANO



Product: Tubus Litter Bin Catalog number: 03.053

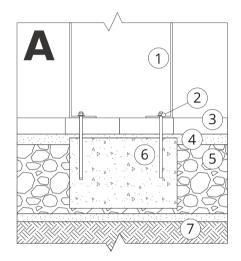
Mateusz Wełmiński

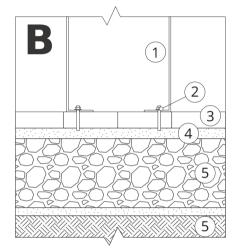
In accordance with the Polish Law on Copyright and Related Rights of 04.02.1994 (Official Journal of Laws No. 24, item 83, corrected: Journal of Laws No. 43, item 170) and in accordance with the EU copyright legislation including all EU directives and regulations on copyright, Zano Mirosław Zarotynski Company, reserves the copyright of drawings, descriptions, 3D models, renderings, graphics, content contained in offers, attachments to offers and all other documents. Its content is the intellectual property of ZANO Miroslaw Zarotinski company. The use of author's ideas, solutions, copying, distribution of photos, graphics or fragments of graphics, descriptive texts, for profit, without the permission of the author - ZANO Mirosław Zarotynski company - is prohibited and constitutes a copyright infringement and is punishable.

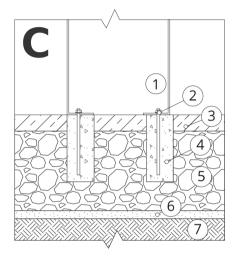
2/3

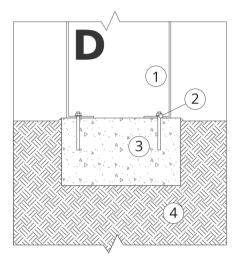
NOTE: The drawings do not reflect the actual dimensions of the foundation. They are only exemplary assembly schemes taking into account the type of anchoring and the substrate material to which the furniture is to be fixed.

The size of the foundation depends on the local foundation conditions.









# INSTALLATION INTO PAVING WITH FOUNDATION

#### Description of the assembly

- 1. ZANO product
- 2. Quick-action fastener or chemical anchor
- 3. Stone paving / concrete paving / stone slabs / concrete slabs
- 4. Sand ballast (approx. 2 4 cm)
- 5. Stone aggregate substructure
- Concrete foundation, class C16/20 (top surface concrete 10 cm below paving surface)
- **7.** Ground

## **INSTALLATION TO PAVING**

#### Description of the assembly

- 1. ZANO product
- 2. Quick-action fastener or chemical anchor
- 3. Stone paving / concrete paving / stone slabs / concrete slabs
- **4.** Sand ballast (approx. 2 4 cm)
- 5. Stone aggregate substructure
- 6. Ground

# CONCRETE / ASPHALT MOUNTING

#### Description of the assembly

- 1. ZANO product
- 2. Quick-action fastener or chemical anchor
- **3.** Fixed hardened surface e.g. concrete or asphalt
- Concrete foundation, class C16/20 (top surface concrete 10 cm below paving surface)
- **5.** Stone aggregate substructure
- 6. Sand ballast (approx. 2 4 cm)
- **7.** Ground

# MOUNTING TO CONCRETE FOUNDATION

#### Description of the assembly

- 1. ZANO product
- 2. Quick-action fastener or chemical anchor
- 3. Concrete foundation, class C16/20 (top surface concrete 10 cm below paving surface)
- 4. Ground