

## **OPTIONS**

#### Casing

- ∘ soft wood
- hardwood of European origin
- hard wood (oil finish)
- premium hard wood

#### Methods of installation

• embedded in concrete

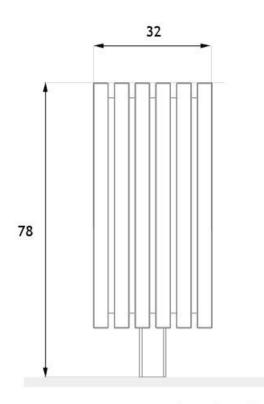
#### Container

• galvanized steel container

## DESCRIPTION

03.058 Onis litter bin was designed to meet your needs and to coordinate with the city surroundings. Presented litter bin is made of the best quality wood (pine, spruce or exotic) and stainless steel. Durability and solidity goes here hand in hand with modern taste. This model also shows that advanced beautiful design does not always mean high price. Onis litter bin- thanks to its universal character- enable you to create original combinations in public environments, f.e.g. with other ZANO street furniture projects.





wymiary podane w [cm]

### ZANO STREET FURNITURE

## **GENERAL TECHNICAL DATA**

#### Weiaht

- 30 kg

#### Dimensions

- width: 32 cm
- height: 78 cm

#### Capacity

- capacity: 60 l

#### Materials

- galvanised sheet metal insert
- steel profiles
- wooden planks

## ZANO



Product: Onis Litter Bin Catalog number: 03.058 المكتنبينينينين Mateusz Wełmiński

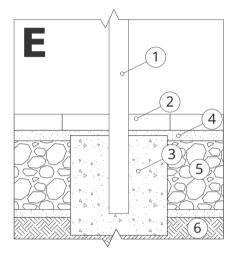
In accordance with the Polish Law on Copyright and Related Rights of 04.02.1994 (Offcial Journal of Laws No. 24, item 83, corrected: Journal of Laws No. 43, item 170) and in accordance with the EU copyright legislation including all EU directives and regulations on copyright, Zano Mirosław Zarotynski Company, reserves the copyright of drawings, descriptions, 3D models, renderings, graphics, content contained in offers, attachments to offers and all other documents. Its content is the intellectual property of ZANO Mirosław Zarotinski company. The use of author's ideas, solutions, copying, distribution of photos, graphics or fragments of graphics, descriptive texts, for profit, without the permission of the author - ZANO Mirosław Zarotynski company - is prohibited and constitutes a copyright infringement and is punishable.

## INSTALLATION DIAGRAMS (E, F, G) FOR MOUNTING ON THE FOUNDATION

NOTE: The drawings do not reflect the actual dimensions of the foundation. They are only exemplary assembly schemes taking into account the type of anchoring and the substrate material to which the furniture is to be fixed.

G

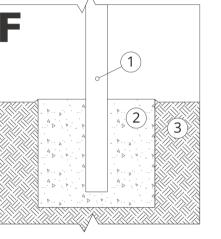
The size of the foundation depends on the local foundation conditions.



# INSTALLATION INTO PAVING WITH FOUNDATION

#### Description of the assembly

- 1. ZANO product
- 2. Stone paving / concrete paving / stone slabs / concrete slabs
- **3.** Sand ballast (approx. 2 4 cm)
- **4.** Concrete foundation, class C16/20 (top surface concrete 10 cm below paving surface)
- 5. Ground



## MOUNTING TO CONCRETE FOUNDATION

#### Description of the assembly

- 1. ZANO product
- Concrete foundation, class C16/20 (top surface concrete 10 cm below paving surface)
- 3. Ground

## MOUNTING TO CONCRETE FOUNDATION

3

2

#### Description of the assembly

- 1. ZANO product
- 2. Fixed hardened surface e.g. concrete or asphalt
- **3.** Concrete foundation, class C16/20 (top surface concrete 10 cm below paving surface)
- **4.** Stone aggregate substructure
- 5. Sand ballast (approx. 2 4 cm)
- 6. Ground