

## **OPTIONS**

#### Methods of installation

• embedded in concrete

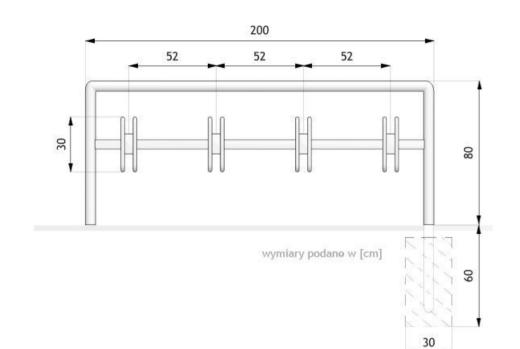
### Rack size

- ° 6 ° 8
- ° 10
- 12
- 14

## DESCRIPTION

Fractal Bicycle rack 05.452 represents elegance and modern style perfect for urban environments. That is the reason why presented model can also be used in special locations to designate their unique character. It is made of carbon steel which can be painted into any of the RAL palette standard colours. Double steel strips are designed to hold bicycle wheels securely in place. To sum up, presented bicycle rack is a discreet outdoor addition that offers secure bicycle support.





## **GENERAL TECHNICAL DATA**

#### Dimensions

- width: 80 cm
- length: 200 cm
- height from ground surface: 80 cm
- height with anchoring section: 140 cm

#### Materials

- steel tubes
- closed profiles

## ZANO

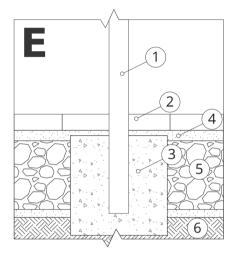
In accordance with the Polish Law on Copyright and Related Rights of 04.02.1994 (Offcial Journal of Laws No. 24, item 83, corrected: Journal of Laws No. 43, item 170) and in accordance with the EU copyright legislation including all EU directives and regulations on copyright, Zano Mirosław Zarotynski Company, reserves the copyright of drawings, descriptions, 3D models, renderings, graphics, content contained in offers, attachments to offers and all other documents. Its content is the intellectual property of ZANO Miroslaw Zarotinski company. The use of author's ideas, solutions, copying, distribution of photos, graphics or fragments of graphics, descriptive texts, for profit, without the permission of the author - ZANO Miroslaw Zarotynski company - is prohibited and constitutes a copyright infringement and is punishable.

## INSTALLATION DIAGRAMS (E, F, G) FOR MOUNTING ON THE FOUNDATION

NOTE: The drawings do not reflect the actual dimensions of the foundation. They are only exemplary assembly schemes taking into account the type of anchoring and the substrate material to which the furniture is to be fixed.

G

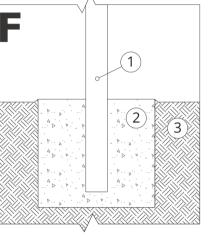
The size of the foundation depends on the local foundation conditions.



# INSTALLATION INTO PAVING WITH FOUNDATION

#### Description of the assembly

- 1. ZANO product
- 2. Stone paving / concrete paving / stone slabs / concrete slabs
- **3.** Sand ballast (approx. 2 4 cm)
- **4.** Concrete foundation, class C16/20 (top surface concrete 10 cm below paving surface)
- 5. Ground



## MOUNTING TO CONCRETE FOUNDATION

#### Description of the assembly

- 1. ZANO product
- Concrete foundation, class C16/20 (top surface concrete 10 cm below paving surface)
- 3. Ground

## MOUNTING TO CONCRETE FOUNDATION

3

2

#### Description of the assembly

- 1. ZANO product
- 2. Fixed hardened surface e.g. concrete or asphalt
- **3.** Concrete foundation, class C16/20 (top surface concrete 10 cm below paving surface)
- **4.** Stone aggregate substructure
- 5. Sand ballast (approx. 2 4 cm)
- 6. Ground